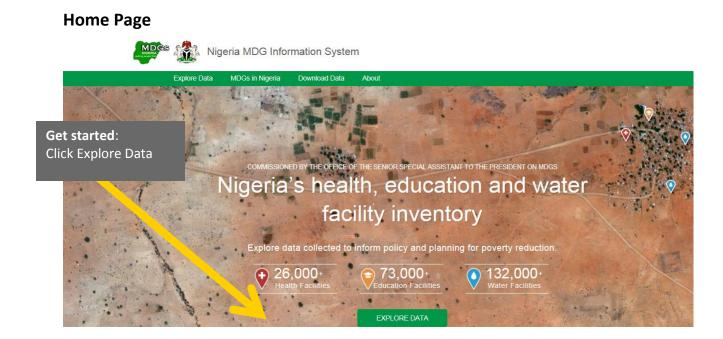
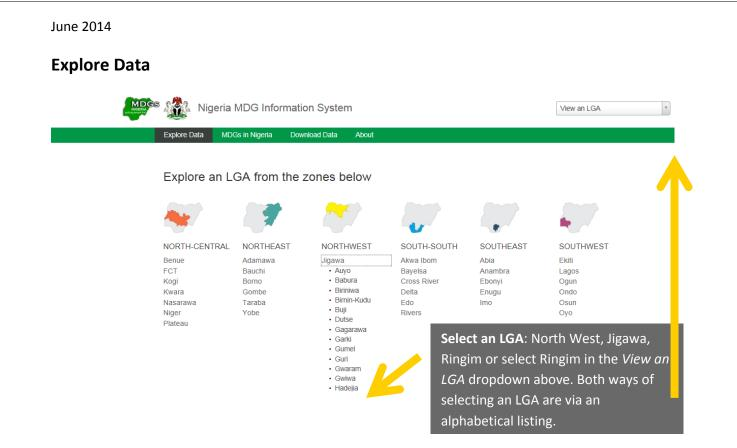
Education Sector User Guide, NMIS 2.0





Access the LGA Overview Page by clicking on All Sectors and Overview

LGA Overview Nigeria MDG Information System View an LGA Ŧ Explore Data MDGs in Nigeria Download Data About Ringim, Jigawa **О** Мар Ħ $\mathbf{\hat{n}}$ All Sectors | Health | Education | Water Sectors Below are data from the baseline facility surveys. Health Facilities Education Facilities Water Points All Sectors: a snapshot Health posts and dispensaries 17 Number of primary-only schools Number of improved water points 685 83 of education facilities Primary health clinics 10 Number of junior secondary only - Overhead tanks 67 12 schools 2 21 Primary health centres - Taps before navigating to Total number of schools 118 Comprehensive health centres and 597 - Hand pumps the education page. 1 hospitals Pupil to teacher ratio 63 : 1 Percentage of improved water 73% Facilities that perform deliveries 7 Percentage of primary school 36% s that are functional (502/685) teachers with NCE qualification (205/57 Facilities with access to emergency 2 transport Pupil to teacher Facilities with skilled birth attendant 2 ratio: target Facilities that offer measles 25 immunizations. according to national standards NCE: minimum for pupil to teacher qualification for ratio is one teacher teaching in Nigeria. for 35-40 students.

LGA Overview/MDG Status

Net enrollment rate for primary education: percentage of children of a specific age (i.e., 6-11) in LGA who are enrolled in primary school.

	Explore Data	MDGs in Nigeria	Download Data	About				
	Ringim, Jigawa							
	All Sectors Health Education Water							
	MDG Statu	S						
	Below are data o	collected from HNLSS (2	008-2009), DHS (20	08), School Census (2005), HSS (2005).				
	Goal 1: Eradic	ate extreme poverty a	and hunger					
	Percentage of ch	hildren under five who ar	e underweight (weig)	ht-for-age)*	0.51			
	Percentage of children under five with stunting (height-for-age)*							
	Percentage of children under five with wasting (weight-for-height)*							
	Goal 2: Achieve universal primary education							
	Net enrollment n	ate for primary education	r i		0.32			
	Gross enrollment rate in primary education							
	Net enrollment n	ate for secondary educa	tion		0.01			
-	Gross enrollmen	t rate in secondary educ	ation		0.37			
	Literacy rate of 1	15-24 year olds (men an	d women)		0.38			
	Goal 3: Promote gender equality and empower women							
	Ratio of girls to boys in primary schools							
	Ratio of girls to b	boys in junior secondary	schools		0.28			
	Gender parity in	dex (GPI) for primary so	hools		0.65			
	Gender parity in	dex (GPI) for junior seco	ndary schools		0.13			

Migeria MDG Information System

GPI: number of girls enrolled at grade level compared to number of boys. Target GPI is 1, reflecting parity between females and males; however, less than 1 indicates disparity in favor of boys and greater than 1 indicates disparity in favor of girls.

MDG 2 and MDG 3 directly relate to Education.

View an LGA

9

E

*

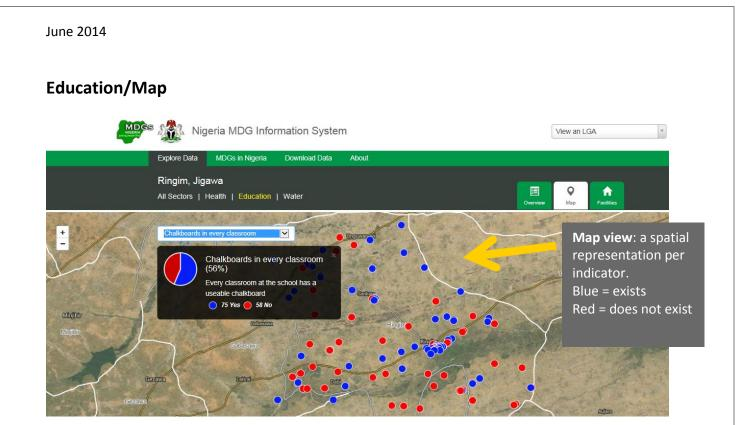
Indicators for 7 MDGs are listed at the bottom of LGA overview page.



Access the Education Page by clicking on Education

Education/Overview

Nigeria MDG Information System		/iew an LGA *			
Explore Data MDGs in Nigeria Download Data About					
Ringim, Jigawa All Sectors Health Education Water	(III) Overview	Map Facilities			
Facilities		Education Overview:			
Number of primary-only schools	83	core information for			
Number of junior secondary only schools	12				
Number of combined schools including at least primary and junior secondary schools	3	primary and junior secondary schools on			
Number of schools without a formal curriculum	20				
Total number of schools	118	facilities, general			
Percentage that are managed by the government	98% (96/98)	information,			
General information for primary schools		infrastructure, ratios,			
Number of primary-only schools	83	and teacher			
Percentage that are managed by the government	98% (81/83)	qualifications are			
Percentage with formal curriculum	100% (83/83)	provided on this page.			



Education/Table

	^s 💥 Nigeria MDG Information System						Vie	View an LGA		
	Explore Data MDGs in I	Nigeria Downlo	ad Data	About						
	Ringim, Jigawa All Sectors Health Ed	ucation Water						E erview		cilities
	Snapshot	V								
View the Snapshot: the most relevant	Name	Facility level	Improved water supply	Improved sanitation	Chalkboards in every classroom	Qualified teachers (with NCE)	Total full time teachers	Total students	Classroom(need major repairs	
indicators for each	Abdullahi Mai Masallaci Day Arabic Secondary School Ringim	Junior and Senior Secondary	Yes	Yes	Yes	6	21	636	10	
education facility are presented, or use the	Abdullahi Mai Masallaci Islamiyya Primary School	Primary Only	No	Yes	Yes	0	13	1037	4	

presented dropdown to see more detail on Infrastructure, Gender Breakdown, and Basic Information.

Abubakar Sadik Islamiyya

Adanbas Primary School

Alhazai Islamiyya Primary

Ado Sarki Islamiyya

School

Primary Only

Yes

Primary Only Yes 3 No Yes Primary Only Yes 2 Yes Yes Primary Only No No Yes 0 Altarbiyatul Aulad Islamiyya Pre-primary Only No 0 No No

Yes

Yes

1

4

3

9

14

8

Total Students: number of students per facility is listed. For disaggregation of students by gender, see Gender Breakdown in the dropdown.

350

232

1002

1133

240

4

2

5

2

6